# GREENFIELD ELEM SCHOOL

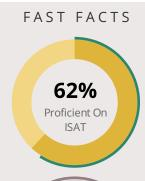
**♀** 115 PRAIRIE ST GREENFIELD, IL 62044 1108 **☎** (217) 368-2551

Grades: P-8

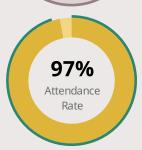
District: GREENFIELD CUSD 10

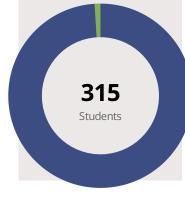
Principal: Mr.Chris Raynor

Superintendent: Mr. Kevin Bowman



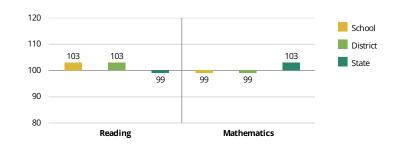






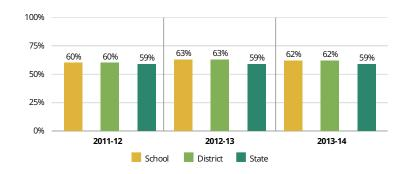
#### **Academic Growth**

To measure the amount of academic growth a school's students demonstrate, Illinois compares students' performance on the ISAT from one year to the next. Scores over 100 indicate that students are improving relative to their grade level, for example by moving from Below Standards to Meets Standards.



# **Academic Success**

The percentage of students who meet or exceed standards on the Illinois Standards Achievement Test (ISAT).



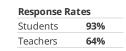
# **Student Characteristics**

White	99%
Black	0%
Hispanic	0%
Asian	0%
American Indian	0%
Two or More Races	1%
Pacific Islander	0%

0%
13%
1%

# **School Environment**





More

**Effective Leaders** 

Do principals and teachers implement a shared vision for success?

**Collaborative Teachers** 

**Ambitious Instruction** Less

Do teachers collaborate to promote professional growth?

Are the classes challenging and engaging?

Average

**Supportive Environment** 

Is the school safe, demanding, and supportive?

More

**Involved Families** 

Does the entire staff build strong external relationships?

# **Student Attendance and Mobility**

# **Attendance Rate**

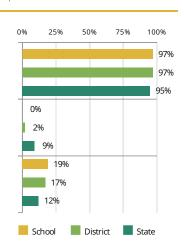
Rate at which students are present, not including excused or unexcused absences

# **Chronic Truancy Rate**

Percentage of students who have been absent without valid reasons for 5% or more of regular school days

## Student Mobility

Percentage of students who transfer in or out of the school during the school year, not including graduates



# **GREENFIELD ELEM SCHOOL**

# **School Highlights**

#### **Academic Courses**

8th Grade Algebra, Art History, Band, Character Counts, Choir, Olympiad Teams, Pre School For All Program, Title 1 Programs

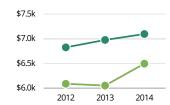
#### **Career Development Courses and Programs**

Each class in grades K-8 receive lessons on career awarness and exploration. We have a career day in the spring where community members come to speak to students. 7th and 8th grade students fill out an interest inventory yearly to match professions with interests.

#### **District Finance**

**Instructional Spending per Pupil** includes only the activities directly dealing with the teaching of students or the interaction between teachers and students.

	2012	2013	2014
District	\$6,088	\$6,052	\$6,495
State	\$6,824	\$6,974	\$7,094



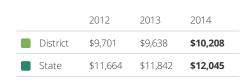
### **Physical Education, Heath and Wellness**

Abstinence Class, District/School Wellness Policy, Drug Awareness Class, Health Education Courses, National School Lunch and Breakfast Program, Physical Education for all grade levels.

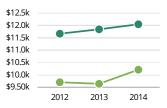
#### **Athletics**

Boy's Basketball, Boy's Track & Field, Girl's Basketball, Girl's Track & Field, Girl's Volleyball

**Operational Spending per Pupil** includes all costs for overall operations in this school's district, including Instructional Spending, but excluding summer school, adult education, capital expenditures, and long-term debt payments.



FOR MORE INFORMATION



#### **Other Programs and Activities**

8th-9th Grade Transition Workshops, Anti-Bullying, Art Club, Family Nights, Green Team, Literary Contest, Parent Teacher Organization, School Sponsored Dances, Student Council

#### **School Personnel Resources**

Pre-Kindergarten Teacher, Reading Teacher, Special Education Teacher

## **Educator Measures**

In the last six years, **2 principal(s)** have led this school. In the last three years, an average of **89% of teachers** return to this school from one year to the next.

Measures of teacher attendance and proficiency will be added to this report in 2015.

#### Visit Illinois Report Card com to see additional details a

Visit <u>IllinoisReportCard.com</u> to see additional details about each item of information for this school. There you will find charts spanning multiple years, detailed explanations, resources, more of the school's programs and activities, and powerful tools that let you dig deeper into data.

Most of this data has been collected by ISBE from school districts through data systems. Some information, such as the School Highlights, is entered directly by principals and can be updated throughout the year.

#### **School Awards**

Greenfield School District, along with parents and the community have formed a partnership that shall empower all students to develop strong self-esteem and to become responsible learners and decision makers. In 2014 our Pre School Program received the Gold Circle of Quality Award from ExceleRate Illinois.

#### **Facilities**